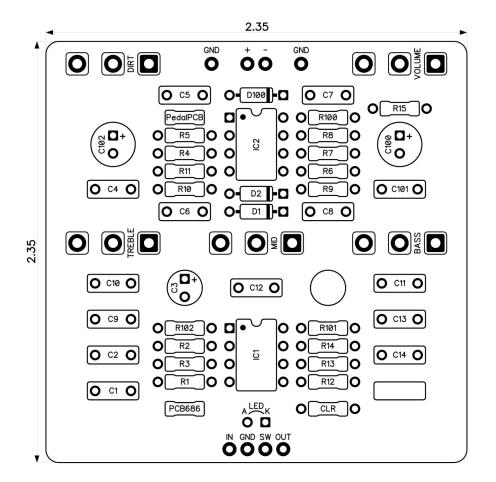


Revised 12/18/24



CONTROLS AND FEATURES

- Dirt
- Volume
- Treble
- Mid
- Bass

All trademarks and registered trademarks are the property of their respective owners. The company, product, and service names used in this web site are for identification purposes only. Use of these names, logos, and brands does not imply endorsement.

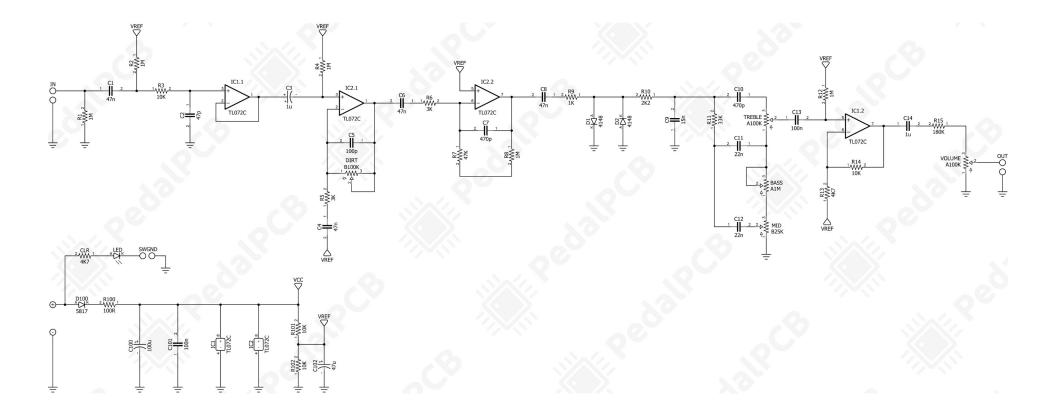


Parts List (Page 1 of 1)

LOCATION	VALUE	TYPE	NOTES
R1	1M	Resistor, 1/4W	
R2	1M	Resistor, 1/4W	
R3	10K	Resistor, 1/4W	
R4	1M	Resistor, 1/4W	
R5	3K	Resistor, 1/4W	
R6	3K	Resistor, 1/4W	
R7	47K	Resistor, 1/4W	
R8	1M	Resistor, 1/4W	
R9	1K	Resistor, 1/4W	
R10	2K2	Resistor, 1/4W	
R11	33K	Resistor, 1/4W	
R12	1M	Resistor, 1/4W	
R13	4K7	Resistor, 1/4W	
R14	10K	Resistor, 1/4W	
R15	180K	Resistor, 1/4W	
R100	100R	Resistor, 1/4W	
R101	10K	Resistor, 1/4W	
R102	10K	Resistor, 1/4W	
CLR	4K7	Resistor, 1/4W	* LED current limiting resistor
C1	47n	Film capacitor, 7.2 x 2.5mm	
C2	47p	Ceramic capacitor	
C3	1u	Electrolytic capacitor, 5mm	
C4	47n	Film capacitor, 7.2 x 2.5mm	
C5	100p	Ceramic capacitor	
C2 C3 C4 C5 C6	47n	Film capacitor, 7.2 x 2.5mm	
C7	470p	Ceramic capacitor	
C8	47n	Film capacitor, 7.2 x 2.5mm	
C8 C9	15n	Film capacitor, 7.2 x 2.5mm	
C10	470p	Ceramic capacitor	
C11	22n	Film capacitor, 7.2 x 2.5mm	
C12	22n	Film capacitor, 7.2 x 2.5mm	
C13	100n	Film capacitor, 7.2 x 2.5mm	
C14	1u	Film capacitor, 7.2 x 5.0mm	
C100	100u	Electrolytic capacitor, 6.3mm	
C101	100u	Film capacitor, 7.2 x 5.0mm	
C102	47u	Electrolytic capacitor, 6.3mm	
0102			
D1	1N4148	Signal diode, DO-35	
D2	1N4148	Signal diode, DO-35	
D100	1N5817	Schottky diode, DO-41	
0100			
IC1	TL072C	Dual op-amp, DIP8	
IC2	TL072C	Dual op-amp, DIP8	
VOLUME	A100K	16mm right-angle PCB mount pot	
DIRT	B100K	16mm right-angle PCB mount pot	
BASS	A1M	16mm right-angle PCB mount pot	
MID	B25K	16mm right-angle PCB mount pot	
TREBLE	A100K	16mm right-angle PCB mount pot	

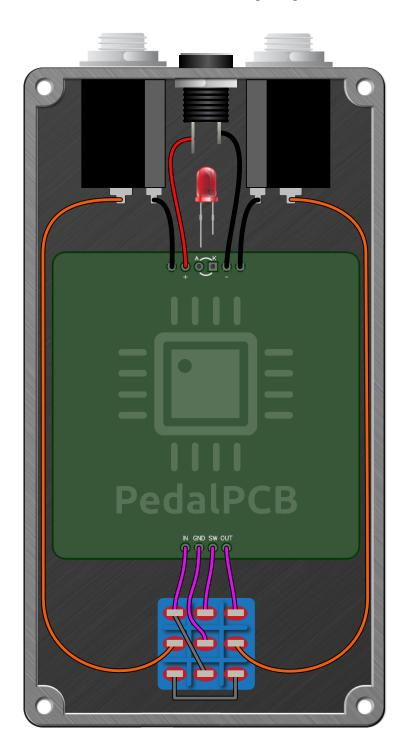


Schematic Diagram





Wiring Diagram





Drill Template 125B Enclosure

